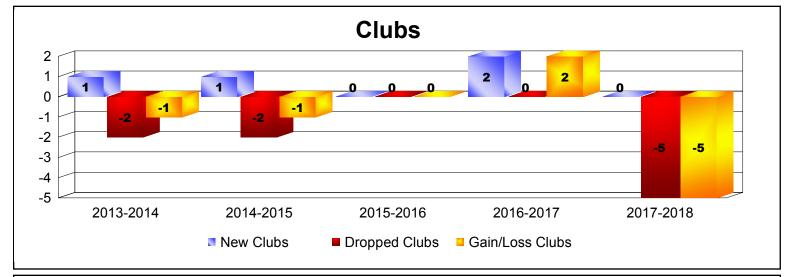
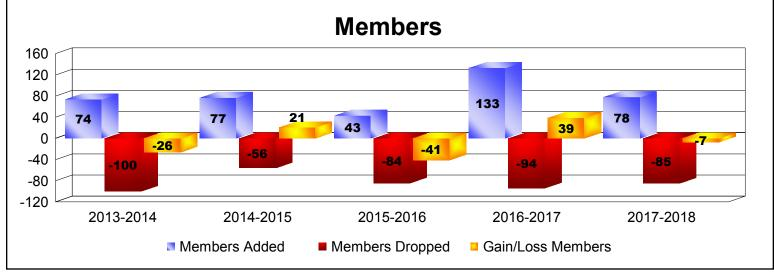
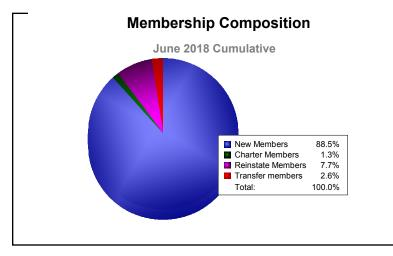
District 410 D

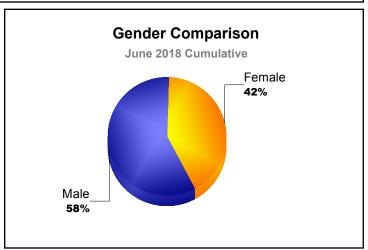
As of June 2018 Cumulative

Year	New Clubs	Dropped Clubs	Gain/ Loss Clubs	New Members	Charter Members	Reinstate Members	Transfer Members	Total Member Added	Total Members Dropped	Gain/ Loss Members
2013-2014	1	-2	-1	45	24	2	3	74	-100	-26
2014-2015	1	-2	-1	51	21	2	3	77	-56	21
2015-2016	0	0	0	39	1	1	2	43	-84	-41
2016-2017	2	0	2	87	42	0	4	133	-94	39
2017-2018	0	-5	-5	69	1	6	2	78	-85	-7
Average	1	-2	-1	58	18	2	3	81	-84	-3









MBR0065 Page 1 of 1 8/27/2018 9:28:14AM